

Analog Semiconductor IC

# CSL2050DTA

20~50mA Current detection CMOS+MR Monolithic Current Sensor Switch

Rev. E09-08





## **Products Data Sheet**

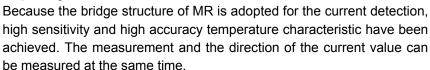
# Analog Semiconductor IC

20~50mA Current detection, CMOS+MR Monolithic Current Sensor Switch

# CSL2050DTA

#### **GENERAL DESCRIPTIONS**

CSL series are AC or DC current sensor switch with CMOS+MR monolithic structure. The current from 10 to 200mA can be measured in high accuracy by the resistance of  $10m\Omega$ . It is molded in a micro SOT-26 package because of a monolithic structure.



The detection current value of the switch is fixed by laser trim. The measurement up to 800mA is possible in CSM and CSH series.





#### **FEATURES**

• Low detection line resistance  $\cdots 0.8\Omega$ 

Low current consumption ······ Typ. 4.7µA (VIN=3.3V, Ta=25°C)

• Stand-by current ······ Max. 0.1µA

• Small package ...... SOT-26 (400mW)

Reverse-voltage connection protection

AC or DC current detection

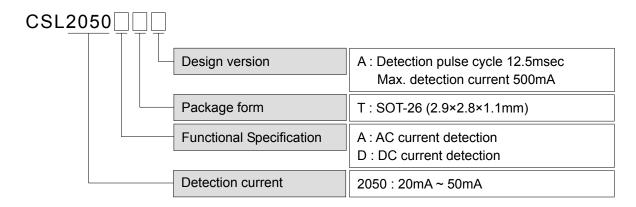
Output over drive protection

#### **APPLICATIONS**

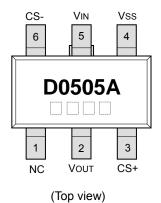
- Over current detection
- Battery current detection
- Switching power supply
- Motor control feedback detection

- Lamp disconnection detection
- Power failure detection
- Reverse-voltage connection protection
- USB over current detection

#### PRODUCTS NUMBERING GUIDE

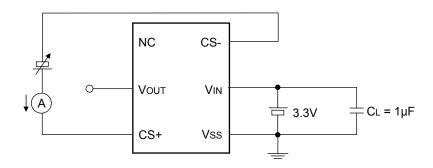


# **PIN CONFIGURATION (SOT-26)**

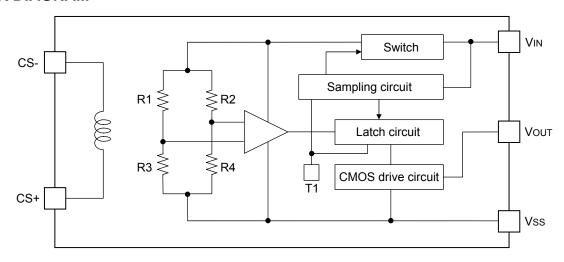


No.	Symbol	Descriptions		
1	NC	Non connection		
2	Vout	CMOS output		
3	CS+	Current +		
4	Vss	Power ground		
5	VIN	Power source		
6	CS-	Current -		

#### TYPICAL APPLICATION CIRCUITS



## **BLOCK DIAGRAM**

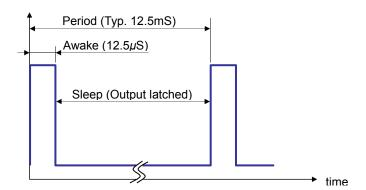


#### **ABSOLUTE MAXIMUM RATINGS**

Items		Symbol	Ratings	Unit
Input voltage range		VIN	-0.3 to +7.0	V
Output current		lout	500	mA
Output voltage range		Vout	Vss-0.3 to Vin+0.3	V
Power dissipation %1)	SOT-26	PD	400 (on PCB)	mW
Operating temperature range		Topr	-40 to +85	°C
Storage temperature ran	ge	Tstg	-55 to +125	°C

#### Note:

## **DETECTION PULSE DRIVING CYCLE (SAMPLING CYCLE)**



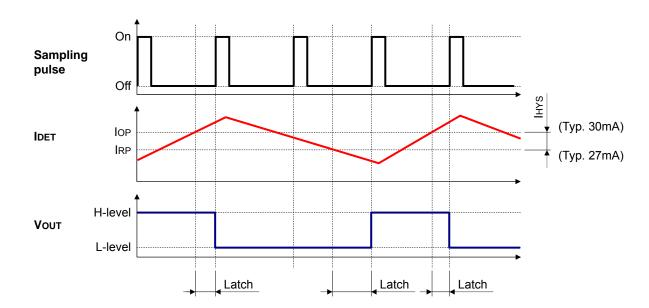
<sup>\*\*1)</sup> Power dissipation depends on conditions of mounting on boards.
PCB dimension is 50mm×50mm×1.6mm.

## **ELECTRICAL CHARACTERISTICS**

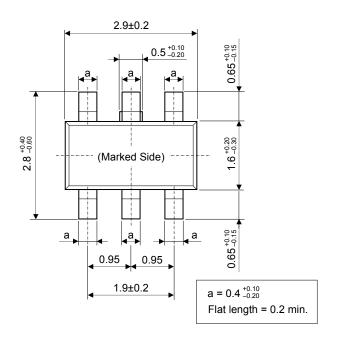
(Unless otherwise specified, VIN=3.3V, Ta=25°C)

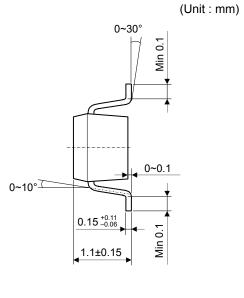
Items	Symbol	Min.	Тур.	Max.	Conditions	Unit
Detection current	IDET	20	-	50	CSL2050DTA	mA
Detection current hysteresis	IHYS	-	IDET×0.9	-		mA
Detection current limit	IMAX	-	-	500		mA
Coil current resistance	CR	-	800	-	Ics+cs-=100mA	mΩ
Insulation resistance	lR	-	500	-	Between coil and each terminal	МΩ
Operating voltage	VIN	3.135	3.3	3.465		V
Current consumption	IDD	-	4.7	7.3		μΑ
Detection pulse driving cycle	ts	-	12.5	-	Pulse width: 1/1000	msec
"H"-level output voltage	Vон	0.9VIN	-	-	IOUT=+1.0mA	V
"L"-level output voltage	Vol	-	-	0.1VIN	IOUT=-1.0mA	V

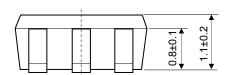
## **OUTPUT SWITCHING TIMING CHART**

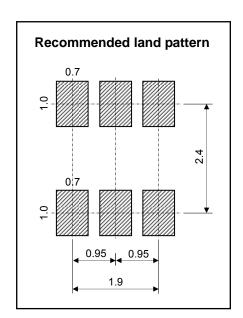


# **PACKAGE DIMENSIONS (SOT-26)**









2.0±0.05

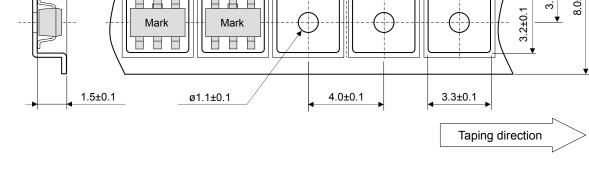
Rev. E09-08 CSL2050DTA

4.0±0.1

# **TAPING AND LOADING SPECIFICATIONS (SOT-26)**

ø1.5<sup>+0.1</sup>

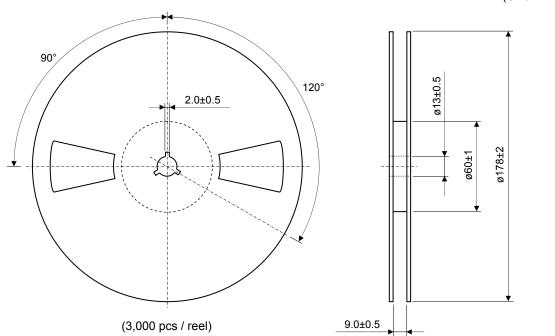
8.0±0.2 (mm : tiun)



# **REEL DIMENSIONS (SOT-26)**

0.25±0.05

(Unit: mm)





AnaSem Inc. may change the products described in this data sheet, or may discontinue production or services without any notice in order to supply the best products through improve the design and performance. Customers are recommended to obtain the latest data or information before placing orders in order to make sure the data or information required is the newest. It is necessary for customers to fully understand the products described in this data sheet and to use it in accordance with its specifications. The products described in this data sheet are not intended to use for the apparatus which have influence on human lives due to the failure or malfunction of the products. AnaSem Inc. is not responsible for any support to customer's application, product design, software performance, patent infringement or service. AnaSem Inc. does not disclose or imply a guarantee or description about being licensed based on patents, copy-rights, circuit location license, or other intellectual properties associated with the devices or combinations in which the products or service of AnaSem Inc. are used or can be used, or which cover the methods. Customers should not export, directly or indirectly, any products without obtaining required licenses and approvals in advance from appropriate government agencies.